Motion technologies

- **▶** BLUMOTION for doors
- **▶▶** Accessories









Ablum

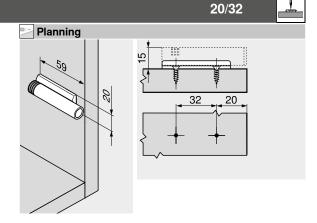
Inline adapter plate

 Material
 Colour
 Part no.

 Nylon
 RAL 7036 platinum grey
 970.1201

 Zinc
 Nickel plated
 970.5201

- Fixing with chipboard screws Ø 3.5 or Ø 4 mm
- BLUMOTION must be ordered separately

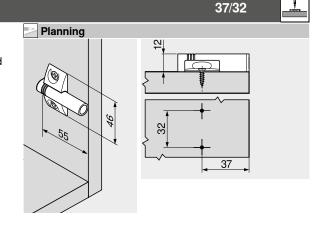


Cruciform adapter plate



Order Information			
Material	Colour	Part no.	
Nylon	RAL 7036	070 1501	
	platinum grey	970.1501	
Zinc	Nickel plated	970.5501	

- Fixing with chipboard screws Ø 3.5 or Ø 4 mm
- BLUMOTION must be ordered separately

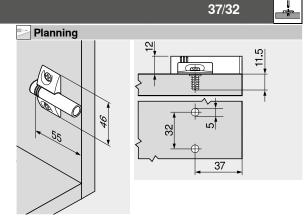


Cruciform adapter plate



Order information			
Material	Colour	Part no.	
Nylon	RAL 7036	970.15E1	
	platinum grey	9/0.15E1	
7inc	Nickel plated	970.55E1	

- Fixing with pre-mounted special screws with split dowels (EXPANDO)
- BLUMOTION must be ordered separately

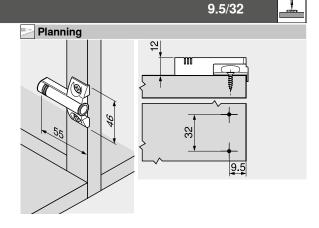


Cruciform adapter plate



Order information				
Material	Colour	Part no.		
Nylon	RAL 7036	970.1701		
	platinum grey	970.1701		
Zinc	Nickel plated	970.5701		

- Fixing with chipboard screws Ø 3.5 or Ø 4 mm
- BLUMOTION must be ordered separately



BLUMOTION for doors









Motion technologies

Ablum

